

# ENWEALTH DOLLAR MONEY MARKET FUND FACT SHEET

# March 2025



# **ENWEALTH DOLLAR MONEY MARKET FUND**

FACT SHEET AS AT MARCH 2025



# **Fund Objective**

The objective of the Enwealth Dollar Money Market Fund is a low-risk investment with an objective to

- Generate reasonable level of current income,
- 2. Provide Steady growth through re-investment of income earned
- Provide maximum stability for capital invested. 3
- 4 Provide liquidity

This is achieved through investing in interest-earning money market instruments which have a maximum tenor of 18 months.

# **Fund Investment Principles**

- To invest only in money market instruments spread amongst reputable institutions. 1.
- To manage the portfolio according to best practice of prudent investing.
- To administer the portfolio according to best practice by treating the generation of income as 3 a higher priority than capital growth.
- Λ To maximize on investment returns, by investing in near cash or cash deposits.
- 5 To ensure the Fund retains an acceptable level of liquidity to meet any liquidation obligations with the promised timelines.

# Why Invest in the Dollar Money Market Fund?

- US Dollar-Denominated: This fund is denominated in US dollars, which provides an option for investors looking to hold and transact in this currency as a hedge.
- Liquidity: Investors can easily access/redeem their invested funds.
- Low Risk: The fund is focused on preserving capital and minimizing investment risk. It primarily invests in high-quality, short-term debt securities.
- Stable Value: The Fund invests in selected money market instruments providing an income yield and a high degree of capital stability.
- Competitive Yields: While prioritizing safety and liquidity, the Fund strives to provide a yield that is competitive compared to prevailing market interest rates.

## **Fund Details**

Risk Profile: Low Investment Horizon: Short Term Minimum Initial Investment: USD 1000 Annual Management Fee: 2%+ VAT Initial Fee: Nil Suitability: Investors with low-risk appetite and High liquidity needs Weighted Average duration: 8.36 months Trustee: Co-operative Bank of Kenya Ltd Custodian: SBM Bank Kenya Ltd Fund Administrator: Enwealth Capital Limited Fund Manager: Old Mutual Investment Group Benchmark Returns: Average Commercial Banks monthly deposit rate

#### **Portfolio Manager Commentary**

As at March 2025, the annual effective yield settled at 4.1% as the fund manager continued to invest inflows into higher yielding longer duration instruments. The Kenya Eurobond and other structured product exposures continue to anchor the yield of the fund. The manager created liquidity to continue to anchor the yield.

The year-on-year inflation in the US declined by 0.2% to 2.8% in February from 3% in January despite economists warning that prices could rise again amid Donald Trump's trade war. The consensus is the February inflation number has not incorporated what is to come and what already has happened for tariffs.

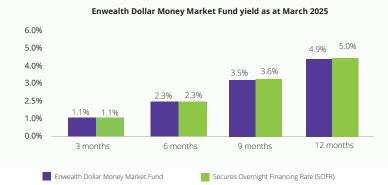
U.S. Treasury yields were higher on Wednesday as investors considered the impact of President Donald Trump's tariffs on Canada, Mexico, and China. The benchmark 10-year Treasury yield rose to 4.244% while the 2-year Treasury yield is currently at 3.972%.

In the month, the Fed kept rates unchanged. The Fed looked to achieve the so-called "soft landing"; however, future rate cuts could be stifled due to upside risks facing core inflation due to the recently introduced tariffs

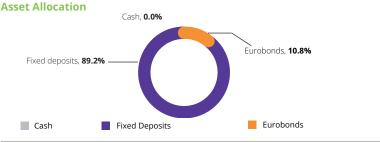
The Kenyan Shilling remained unchanged against major currency, particularly the US dollar, closing the month at KES 129.31 driven by adequate supply of US dollars in the market.

Outlook: Before Trump announced his reciprocal tariffs, the expectation is that interest rates will be cut in 2025 most likely two or three times. However, the outlook has since turned bearish as the Fed will have trouble looking through the near-term impulse to inflation and recession fears.

# Performance (Annualised) As At March 2025



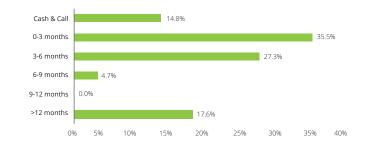




# **Risk Measures: Last 12 months**

NAV	Since Inception
Max	5.6%
Min	4.1%

### **Duration Allocation**



# **Cumulative Performance**



# Cumulative growth of USD 100 Investement

Disclaimer: This information set forth herein has been obtained or derived from sources generally available to the public and believed by the author to be reliable, but the author does not make any representations or warranty, express or implied, as to its accuracy or completeness. The information is not intended to be used as the basis of any investment decisions by any person or entity. This information is not for use in a publication or circulation and has been issued for the use of clients only. This information does not constitute investment advice, nor is it an offer or a solicitation of an offer to buy or sell any security. This report should not be considered to be a recommendation by any individual affliated with Enwealth Capital Limited.

Past performance is not necessarily a guide to future performance. There are no guarantees on the investor's capital as the value of the investment can fall as well as rise depending on the performance of underlying investment.

alth Capital Li